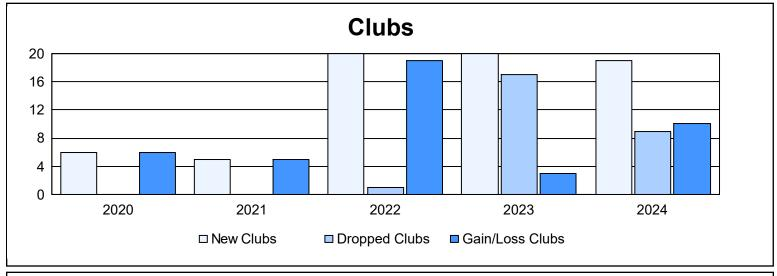
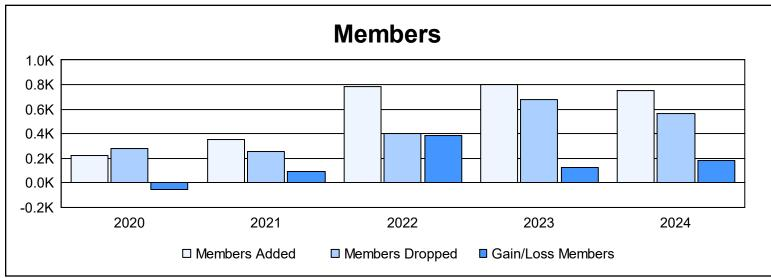
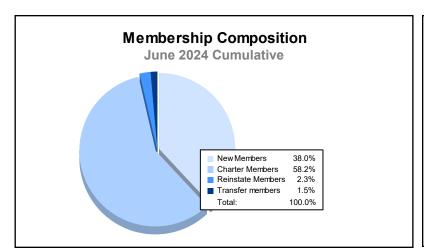
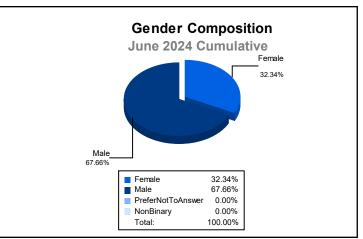
District 325 J As of June 2024 Cumulative

Year	New Clubs	Dropped Clubs	Gain/ Loss Clubs	New Members	Charter Members	Reinstate Members	Transfer Members	Total Member Added	Total Members Dropped	Gain/ Loss Members
2019-2020	6	0	6	87	131	2	0	220	275	-55
2020-2021	5	0	5	177	161	8	4	350	255	95
2021-2022	20	1	19	331	443	8	3	785	402	383
2022-2023	20	17	3	237	534	27	3	801	674	127
2023-2024	19	9	10	286	438	17	11	752	567	185
Average	14	5	9	224	341	12	4	582	435	147









MBR0065 Page 2 of 2 9/11/2024 1:37:52PM